Impact of Static and Animated eBook Illustrations on Children's Engagement, Enjoyment, and Information Recall

Veena Sumedh Inclusive Interaction Lab University of California, Merced Merced, California, United States vsumedh@ucmerced.edu

Cristina Sylla Research Centre on Child Studies University of Minho Braga, Portugal cristina.sylla@ie.uminho.pt Peter Ly Inclusive Interaction Lab University of California, Merced Merced, California, United States ply11@ucmerced.edu

Abigail Plata Inclusive Interaction Lab University of California, Merced Merced, California, United States aplata3@ucmerced.edu Yuan Ren

Inclusive Interaction Lab University of California, Merced Merced, California, United States yren5@ucmerced.edu

Ahmed Sabbir Arif Inclusive Interaction Lab University of California, Merced Merced, California, United States asarif@ucmerced.edu



(a) Static illustration

(b) Basic animated illustration

(c) Focused animated illustration

Figure 1: Examples of three illustration types used in the study: a) Static (conventional) illustration without animations, akin to the initial frame of an animation. b) Basic animated illustration featuring animated elements of significance, such as the cacti (more evident than in the static figure). c) Focused animated illustration emphasizing specific characters, objects, incidents, or continuous change over time through added motion, transitions, or zoom-in effects, as seen with the zooming in on the hieroglyphs.

ABSTRACT

In an exploratory study, we investigated the effects of different types of illustrations on eBook reading engagement among children aged 11 to 12 years. We explored three distinct illustration styles: static (depicting significant events within the story), basic animated (animating story events), and focused animated (emphasizing specific elements or illustrating continuous change over time). Our findings suggest that animated illustrations, especially focused animated illustrations, enhance children's engagement, increase their confidence, and improve recall. Subjective feedback highlighted a strong preference for and greater enjoyment of stories featuring animated illustrations. The majority of children believed that animated illustrations would substantially improve their eBook reading experience.

CHI EA '24, May 11-16, 2024, Honolulu, HI, USA © 2024 Copyright held by the owner/author(s).

© 2024 Copyright held by the owner/aut ACM ISBN 979-8-4007-0331-7/24/05

https://doi.org/10.1145/3613905.3651033

CCS CONCEPTS

• Human-centered computing \rightarrow Touch screens; Empirical studies in HCI; E-book readers; • Social and professional topics \rightarrow Children; • Applied computing \rightarrow Interactive learning environments.

KEYWORDS

Children, e-book, digital book, e-learning, eReader, tablet, middle school, education, classroom, learning, recall

ACM Reference Format:

Veena Sumedh, Peter Ly, Yuan Ren, Cristina Sylla, Abigail Plata, and Ahmed Sabbir Arif. 2024. Impact of Static and Animated eBook Illustrations on Children's Engagement, Enjoyment, and Information Recall. In *Extended Abstracts of the CHI Conference on Human Factors in Computing Systems* (*CHI EA '24*), May 11–16, 2024, Honolulu, HI, USA. ACM, New York, NY, USA, 11 pages. https://doi.org/10.1145/3613905.3651033

1 INTRODUCTION

Book illustration is a form of fine art that not only explains the text through compositional construction but also conveys many details about the characters, surroundings, times, and places of action that text alone cannot [64]. The literature consistently demonstrates that

Permission to make digital or hard copies of part or all of this work for personal or classroom use is granted without fee provided that copies are not made or distributed for profit or commercial advantage and that copies bear this notice and the full citation on the first page. Copyrights for third-party components of this work must be honored. For all other uses, contact the owner/author(s).

Veena Sumedh, Peter Ly, Yuan Ren, Cristina Sylla, Abigail Plata, and Ahmed Sabbir Arif

carefully crafted, meaningful illustrations can enhance children's comprehension and enjoyment of stories [7, 15, 25, 32, 35, 43, 55, 84]. Electronic books, commonly referred to as eBooks, has become one of the dominant mediums for reading, especially to the younger generation [28, 65]. Today, children of all ages have access to eBooks via dedicated eReaders or eReader applications on tablets or smartphones at home, libraries, and even in schools [12, 36, 65, 68, 76, 79]. The soft interfaces of eReaders provide designers with a unique opportunity to make book illustrations interactive and animated, extending the scope of illustrations to showing how an incident took place in the story. In fact, researchers encouraged designing and investigating the effects of animated illustrations, speculating that it could further enhance children's enjoyment, interest, and reading comprehension [14, 83, 89]. However, neither static nor animated illustrations are common in eBooks¹. In this exploratory work, we investigate the effects of static and two different types of animated illustrations on children's engagement and enjoyment with eBooks, their recall of information from the books, as well as their preference for the illustrations. To the best of our knowledge, this is the first study to investigate these effects. Our purpose is to provide recommendations for designing illustrations for eBooks, and encourage further investigations in the area.

2 RELATED WORK

This section reviews relevant literature on illustrations in children's eBooks and design guidelines specific to this context. We exclude studies involving adult users, desktop or legacy tablet computers (refer to Dillon [21] for a review of these works), as well as works on digital libraries [39], children-friendly search interfaces [22, 44], multi-lingual support [1], and graphical feedback in children's applications [3, 4, 57], as they are beyond the scope of this work.

2.1 eBook Reading Experience

Consistent reports indicate that children of all ages are more receptive to reading eBooks than adults [11, 54, 60, 80]. Nevertheless, the impact of eBooks on the reading experience and performance remains a topic of debate. Sunarti et al. [80] conducted a qualitative study that revealed second-grade students finding eReaders easy to use and expressing greater enthusiasm for reading eBooks compared to traditional books. However, the study lacks detailed information about the sample and study procedures, such as the children's prior experience with eReaders or the types of devices used. In a recent study, Shafaati [76] found out that middle and high school students are generally satisfied with reading eBooks, but they tend to grow tired as reading eBooks is error prone and requires more concentration than traditional books. Colombo and Landoni [11] reported that eBooks supporting audio, video, and read-aloud narration features improve preteen's reading experience. It is, however, debatable whether listening to a book constitutes "reading". In contrast, Hancock et al. [30] found out that young adults do not perceive eBooks to be as useful or as easy to use as traditional books.

Yuill and Martin [90] studied mothers sharing conventional and eBooks with their 7-9-year-old children. Results did not reveal differences in recall quality, but there was significantly lower interaction warmth for eBooks compared to traditional books. They speculated that this is because children's posture for reading conventional books supported more shared activity. In a similar investigation, Munzer et al. [52] showed that parents and toddlers do not verbalize or collaborate as much with eBooks as traditional books.

2.2 Illustrations in Children's Books

Early research showed that children prefer illustrations over photographs in books [26, 51]. Their preferences for illustrations are based on factors such as color, aesthetics, scenery, and their interest in the subject portrayed [47, 49, 86]. Joseph [35] emphasized the importance of depicting interesting and important incidents in illustrations, cautioning against oversized, gaudy pictures that divert from the story's main theme [78]. But studies have shown that children prefer moderately large illustrations, which occupy 25% of the book's space, over smaller or medium-sized ones [5, 87].

The literature has also established that illustrations in children's storybooks are essential for both enjoyment and understanding of the stories [25, 32, 43]. Concannon [15] suggested that illustrations in preschooler's books not only convey the story's theme but also maintain young children's attention and serve as motivational elements. Hladíková [32], Schwarcz [74, 75] proposed that illustrations have a psychological impact on children, suggesting that the illustrations children encounter in books teach them how to deal with real-life problems, how to model their lives, and contribute to their development into adults. According to Hermanto [31], illustrations conveying moral messages can enhance emotional, spiritual, and intellectual intelligence in children.

Research by Brookshire et al. [7] demonstrated that illustrations improve story comprehension for first and third graders. A subsequent study with elementary school children confirmed this and found that it also enhances their retelling ability [55]. Therefore, Tursunmurotovich [83] emphasized illustrations as *"the most important element"* in children's books. In a follow-up study, Tursunmurotovich et al. [84] noted that illustrations enhance preschoolers' understanding of fictional worlds. Galda and Short [27] suggested that illustrations can also improve children's visual literacy, enabling them to analyze and think critically about visual images.

Edmonds [24] discussed the lack of racial diversity in illustrations and the importance of presenting pluralistic images to children since early childhood is the time when we form our racial identities and attitudes. Similarly, Roethler [69] addressed the lack of racial diversity and negative portrayals of persons of color in illustrations, which impact children's understanding of their societal place. Additionally, Gooden and Gooden [29] highlighted the underrepresentation of females in children's literature and their often biased portrayal, which can affect children's perception of women's roles.

2.3 Learning with eTextbooks

Some studies have investigated the impacts of eBooks and eTextbooks on learning outcomes. Hsiao and Chen [34] found that tasktechnology fit and mobile learning self-efficacy influence thirdgrade students' intention to learn with eBooks. Reich et al. [67]

¹In an informal survey, we examined 150 most downloaded children's eBooks on three popular cross-platform eBook apps (Amazon Kindle, Barnes & Noble Nook, and Google Play Books [30, 65]) that support animations. Among the surveyed eBooks, 70% had no illustrations, while 30% contained static illustrations. None of the eBooks featured animated illustrations.

concluded that preschool children learn equally well with eBooks, if not better than traditional books. However, Ross et al. [71] discovered that eBooks negatively affect 7-year-old children's comprehension but increase emotional engagement. Our research differs from existing studies as it does not explore the impact of eBooks on children's reading experiences, performance, or preferences. Instead, we focus on assessing whether incorporating meaningful animated illustrations can enhance children's reading experiences, performance, and preferences.

Studies have also explored the impact of animated illustrations on learners' perceptual and cognitive performance. Meta-analyses of these studies have identified a slight advantage in using animated illustrations over static ones [6, 9]. However, some studies argued that animations are significantly more effective when their portrayal of temporal changes is crucial for understanding complex concepts [37, 85]. This perspective is reinforced by a recent metaanalysis [61]. These findings, while insightful, differ from the focus of our work. Our research is situated in a passive learning context, as opposed to the active learning environments these studies address, where learners engage deeply with text and corresponding illustrations to learn new concepts, principles, laws, and relationships [16]. Additionally, most of the animations in these studies (76% [61]) are accompanied by narrations to mitigate novices' lack of domain-specific knowledge [58, 73, 77], making it challenging to isolate the effects of animations from those of narrations or to determine if they contribute equally to learning outcomes.

2.4 Learning with Animations

Ploetzner and Lowe [62] describe educational animations as visual representations that convey continuous change over time, consisting of modeled entities to visualize these changes exclusively. Ploetzner et al. [61] argued that static sequences and slideshows lack continuous change perception, videos of real-life do not use modeled entities, and simulations based on computational models differ from animations that visualize pre-defined changes, thus violating the sole visualization principle. While there has been no explicit investigation into the effectiveness of different animation effects like zoom, bounce, fly-in, appear, etc., on learning and information recall, research suggests that these effects need to be well aligned with the learning objectives for effectiveness [61].

A different line of research explored the cognitive processes involved in learning through animated illustrations to develop theoretical models [46, 81]. de Koning et al. [20] critiqued these models for not being explicit enough about the perceptual processes crucial for initially distinguishing between relevant and irrelevant information. They introduced a new framework that organizes the functions of cueing in animations into directing learners' attention to facilitate the selection and extraction of crucial information, highlighting the key topics of instruction and their organization, and making the connections between elements clearer to aid in their integration. Lowe and Boucheix [41, 42], meanwhile, focused on the initial perception-based phases and proposed a framework involving perception-based extraction of event units, assembling event units into regional structures, recognizing these regional structures, differentiating between their functions, and consolidating the mental model. These frameworks are specifically aimed at expository

illustrations that seek to explain complex concepts, principles, laws, and relationships, such as principles of fluid dynamics [63], the workings of an engine [62], or the mechanism of a piano [42]. Our research, in contrast, focuses on narrative illustrations that support text. Relevantly, Ploetzner and Lowe [62] reviewed the variety of expository animations used in learning research, highlighting the absence of a uniform standard. Instead, animations can range from brief slideshows to extensive, detailed sequences with varying frame rates (such as, slowmation [33], a technique that presents animations at a slow pace of 2 frames per second to illustrate concepts or narrate stories), offering different degrees of user interaction, either as standalone resources or as part of complex multimedia environments [62].

Recent research has also explored the use of machine learning tools to automatically generate animated visualizations, particularly diagrams and flowcharts, directly from text [23]. There have also been investigations into using large language models (LLMs) for transforming static illustrations into animated versions in response to user prompts [82]. However, these areas of study fall outside the scope of our current work.

2.5 Designing eBooks for Children

There is a limited body of research on eBook design for children. Colombo and Landoni [10], Culén and Gasparini [18] advocated for co-designing eBooks with children to enhance engagement. In a subsequent study, Colombo et al. [13] investigated factors that make eBooks more engaging for 9-11-year-old children. They emphasized the importance of designing eBooks to be flexible, enabling children to customize their reading experience based on their skills and preferences, maintaining a balance between reading challenges and individual abilities. Landoni [40] also encouraged investigating the effects of different eBook features on user experience. In a different work, Bu et al. [8] demonstrated that multi-sensory illustrations in eBooks, when combined with interactivity and auditory feedback, enhance emotional interaction and context understanding among 5-8-year-old children. They, however, did not provide a clear identification of the specific sensory stimuli responsible for the observed effects in their study.

Ryokai et al. [72] developed a multi-modal composition and storytelling tool that allowed 4-10-year-old children to record their facial expressions and create animated stories with these videos and their drawings. Results indicated that the tool enable collaboration, play, and meaningful manipulation of story elements by children. Dalla Longa and Mich [19] conducted a pilot study to explore the impact of animated illustrations on elementary school students' reading comprehension and found that those who did not use animated illustrations had a better understanding of the story.

3 USER STUDY

We conducted a mixed-design study to investigate the effects of different types of illustrations on children's engagement and enjoyment with eBooks, their recall of information from the stories, as well as their preference for the illustrations. Specifically, we studied the following illustration types (Fig. 1):

(1) **Static illustration**, which can be drawn in various styles [48, 56], represents key events in the story. In this work, we

CHI EA '24, May 11-16, 2024, Honolulu, HI, USA

Veena Sumedh, Peter Ly, Yuan Ren, Cristina Sylla, Abigail Plata, and Ahmed Sabbir Arif



(a) The devices used in the study

(b) The eReader used in the study

(c) Children participating in the study

Figure 2: The devices, custom application, and classroom used in the user study.

used a modern illustration style known as digital or vector illustrations [2].

- (2) Basic animated illustration also represents a significant event in the story, but animates the drawing to show "how" the event took place. In this work, we only use simple motions and transitions to animate the illustrations.
- (3) Focused animated illustration extends a basic animated illustration by drawing the viewer's attention to a specific character, object, or incident by using additional motion, transition, or zoom-in effects.

These three distinct types of illustrations were selected based on the characteristics of animated illustrations described by Ploetzner and Lowe [62]. The first illustration is not animated (static), serving as a baseline. The second type (basic animated) includes dynamic attributes such as motion and growth but does not explicitly depict continuous change. In contrast, the third type (focused animated) draws the viewer's attention to a specific character, object, or incident, or illustrates continuous change over time, facilitating the development of a more comprehensive mental model of the depicted scenario.

3.1 Participants

We initially recruited 37 grade-6 students from three classrooms. However, many students were unable to attend the second day of the study due to a sudden snowstorm warning issued by the authorities, and their data had to be excluded from the analysis. To maintain equal group sizes, we also excluded data from four randomly selected students, resulting in a total of 18 participants in six groups. Their ages ranged from 11 to 12 years (M = 11.2, SD = 0.4), with eight identifying as female and ten as male. All of them were familiar with tablet eReader applications, as they frequently used them in class, and they were smartphone owners.

3.2 Apparatus

We conducted our user study using multiple Samsung Galaxy Tab A 10.1 touchscreen tablets ($254.2 \times 155.3 \times 8.2$ mm, 525 g, 2GB RAM) running Android 11 with a 1200×1920 pixel resolution,

connected to the school's Wi-Fi network. These tablets were familiar to students as they were regularly used in classrooms. We developed a custom eReader application, resembling a typical tablet eReader app (Fig. 2b), which automatically recorded performance metrics. The eReader was built with HTML, CSS, and JavaScript, running on a Node.js backend. It featured a pale yellow (#FBF9EF) background, used Georgia typeface in black at 29 pixels with a line height extended by 120% [17, 45], and adopted a single-column format. Illustrations matched the column width [5, 87]. It allowed page-turning by swiping left or right with corresponding animations and sound effects, following current practices [59].

3.2.1 Stories for the eReader. We authored three original stories instead of using existing ones to avoid potential familiarity bias among children. To create these stories, we enlisted the assistance of a high school student (16 years, female) with creative writing expertise. She had creative freedom as long as the stories fell within the adventure genre (known to be popular among children [54]) and featured gender-balanced [29] and racially diverse [24, 69] protagonists. An experienced researcher with creative writing background served as the editor to ensure relatable elements, consistent plotlines, and age-appropriate content. The resulting stories feature four school friends (two female, two male) embarking on secret missions with the assistance of a sentient sunflower. Although the stories share characters, their plotlines are independent, allowing readers to approach them in any order. Each story is of similar length (M = 9,929 characters, SD = 1,423), which is equivalent to approximately ten eBook pages.

We assessed the age-appropriateness of the stories through two methods. Firstly, we employed a text readability algorithm [50], which categorized the stories as having "high readability" at levels 6-7, suitable for children aged 11–13. Secondly, we consulted the class teachers of the three participating sections (2 female, 1 male, M = 45 years, SD = 6) with an average of 19 years of teaching experience (SD = 6). They read the stories and confirmed their appropriateness for their students, requiring no modifications.

3.2.2 Illustrations. We generated illustrations (Fig. 1) using stock vector graphics from Shutterstock.com, acquired with standard

licenses. These illustrations were full-color, with animated illustrations ranging from 2.5 to 4.9 seconds in length and played in a loop. In total, we created 27 illustrations, distributed across the three stories, three events per story, and three illustration types, with varying durations to prevent potential biases. We established a static illustration condition as the baseline in the study and did not include a no-illustration condition, as the literature already supports the benefits of illustrations on children's reading performance and experience.

We have made the stories in both English and Portuguese, and respective quizzes and illustrations publicly available for download² to encourage replication and further research.

3.3 Design

We employed a 3×3 mixed-design for our user study, with one between-subjects independent variable, group, consisting of three levels (groups 1, 2, and 3), and one within-subjects variable, illustration, featuring three levels (static, basic animated, and focused animated). Students were assigned to groups for the sole purpose of counterbalancing the stories and the three types of illustrations, ensuring that all students experienced all three stories and illustration types (three test conditions) once during the study. To minimize stress and fatigue effects, we introduced the three test conditions on separate days. This design allowed us to collect data from 6 students \times 3 groups \times 3 illustrations, totaling 54 data points, without interference between test conditions. Teachers assisted in assigning students to groups, initially dividing them into three factions based on their schedules and then adjusting student placements to ensure comparability in terms of reading comprehension skills. The groups also exhibited similarity in age and gender ratio. The study employed a questionnaire to gather children's preferences regarding their favorite stories and the types of illustrations they would prefer in stories and textbooks, and automatically recorded the following performance metrics:

- **Time per story** (seconds) indicates the average time children spent on a story, from opening it to reaching the questionnaire page. It serves as an engagement indicator, aligning with previous findings that children engage more when they spend more time with books [70, 88].
- **Revisit rate** denotes the average number of times children revisited previous pages while reading a story. It serves as an indicator of confidence, as previous research suggests that children tend to re-read or re-scan text when they lack confidence in their comprehension [38, 91].
- **Recall rate** represents the average number of correctly recalled information from the stories and illustrations, measured by the average number of correctly answered multiplechoice questions by the children.

3.4 Procedure

The study was conducted in a secondary school, with consent obtained from the school, students, and parents. The sessions took place on different days, with a maximum three-day gap in between. Both stories and illustrations were counterbalanced between groups. Students of each group participated together in a classroom setting. During the initial session, we introduced the custom eReader to students, despite their familiarity with popular eBook readers. We loaded the assigned stories and illustrations onto their tablets, starting from the title pages. Children were free to take their time reading the stories, with most completing them within 30 minutes. They could revisit previous pages as needed and proceed to a quiz at the end of each story.

The quiz featured two multiple-choice questions for each event depicted in the illustrations, totaling six questions per story. Students earned points for correct answers, but their scores were not disclosed to minimize anxiety. We emphasized that the study aimed to evaluate the eReader, not the students, to avoid performance pressure. Discussion of stories or questions with peers was discouraged, and sessions were monitored to prevent this. Backward pageturning was disabled during the quiz to prevent seeking answers. Questions were intentionally kept simple to isolate the effects of illustrations. For the same reason, we intentionally asked participants to recall trivial details that are not necessarily vital for the progression of the story. The questions were designed to focus on two types of information: details that were concurrently presented in both the text and the illustrations (referred to as "concurrent"), and details that were exclusively depicted in the illustrations without any corresponding textual information (referred to as "visual-only").

The second and third sessions followed the same procedure, excluding the initial demonstration. Following all study sessions, a post-study questionnaire and debriefing session occurred on the fourth day. Students selected their favorite stories and indicated their preferences for illustrations in storybooks and textbooks. They were also encouraged to provide feedback and comments. We concluded by debriefing them on our investigation into the effects of illustrations on reading performance.

3.5 Results

We verified the residuals followed a normal distribution using a D'Agostino's K-squared test and established that the variances across populations were homogeneous by applying Mauchly's test. Therefore, our analysis employed mixed-design ANOVA. We used paired-samples t-tests to compare interactions with unillustrated and illustrated pages, and a Chi-Squared test for nominal questionnaire data. Effect sizes were reported for significant results (eta-squared, Cohen's *d*, and Phi coefficient). Notably, group variations had no significant impact on the dependent variables, confirming the success of our counterbalancing approach.

3.5.1 Time per Story. An ANOVA revealed a significant effect of illustration on time per story ($F_{2,30} = 3.72$, p < .05, $\eta^2 = 0.05$). A Tukey-Kramer test found the difference between static and basic animated illustrations statistically significant. Evidently, children spent 52% more time with stories featuring basic animated illustrations than with stories featuring static illustrations. Fig. 3a presents the average time spent engaging with stories featuring the three types of illustrations. Additionally, a paired-samples t-test showed that children spent significantly more time with unillustrated pages than with illustrated pages ($t_{53} = 7.51$, p < .0001, d = 1.0). Fig. 3b depicts the average time children spent with unillustrated and illustrated pages.

²The stories, quizzes, and illustrations used in the study: https://www.theiilab.com/ resources/Stories_Illustrations.zip

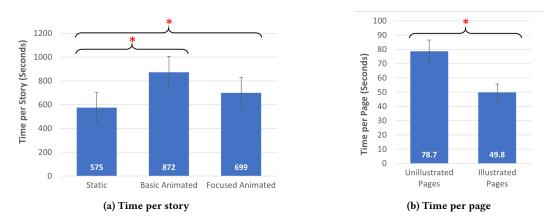


Figure 3: (a) Average time spent per story, categorized by type of illustration, and (b) average time spent on pages with and without illustrations. Error bars represent ± 1 standard error.

3.5.2 Revisit Rate. An ANOVA failed to find a significant effect of illustration on revisit rate ($F_{2,30} = 0.84$, p = .44). Fig. 4a depicts the average revisit rates for stories featuring static, basic animated, and focused animated illustrations. However, a paired-samples t-test indicated a significant difference in the average revisit rates between unillustrated and illustrated pages ($t_{53} = 5.6$, p < .0001, d = 0.8). Children revisited the unillustrated pages 156% more often than the illustrated pages. Fig. 4b presents the average revisitation of unillustrated and illustrated pages.

3.5.3 Recall Rate. An ANOVA revealed a significant effect of illustration on recall rate ($F_{2,30} = 4.57$, p < .05, $\eta^2 = 0.08$). A Tukey-Kramer test determined a statistically significant difference in recall rates between static and focused animated illustrations. The recall rate among children was 29% higher for stories with focused animated illustrations compared to those with static illustrations. Fig. 5a illustrates the average recall rates for static, basic animated, and focused animated illustrations.

Additionally, a paired-samples t-test revealed a significant difference in recall rates between concurrent and visual-only information ($t_{53} = 4.21$, p < .001, d = 1.19), with children being 56% more

accurate in recalling concurrent information compared to visualonly information (1.9 vs. 1.2, respectively). Relevantly, an ANOVA highlighted a significant impact of illustration type on the recall rate of concurrent information across three types of illustrations ($F_{2,30} = 6.41$, p < .005, $\eta^2 = 0.16$). A subsequent Tukey-Kramer test showed that children recalled significantly more details with focused animated illustrations than with static ones (a 59% increase). Fig. 5b shows the average recall rates for concurrent information across the three types of illustrations.

However, an ANOVA did not reveal a significant effect of illustration type on the recall rate of visual-only information among the three types of illustrations ($F_{2,30} = 0.53$, p = .59). Fig. 5c displays the average recall rates for visual-only information across the three types of illustrations.

3.5.4 Enjoyment. A Chi-Squared test on responses to: "Which story did you enjoy the most?" revealed a significant relationship between enjoyment and the illustrations used in the stories ($\chi^2_{(9)} = 19.29, p < .05, \phi = 1.0$). Approximately 39% of children enjoyed the stories with focused animations, 28% enjoyed the stories with

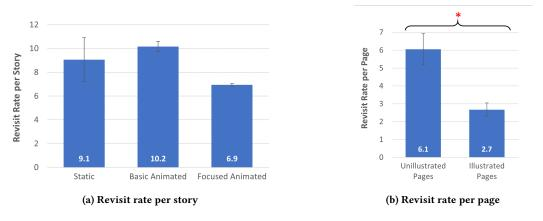


Figure 4: (a) Average revisit frequency for stories, categorized by type of illustration, and (b) average revisit frequency for pages with and without illustrations. Error bars represent ±1 standard error.

Impact of Static and Animated eBook Illustrations on Children's Engagement, Enjoyment, and Information Recall

CHI EA '24, May 11-16, 2024, Honolulu, HI, USA

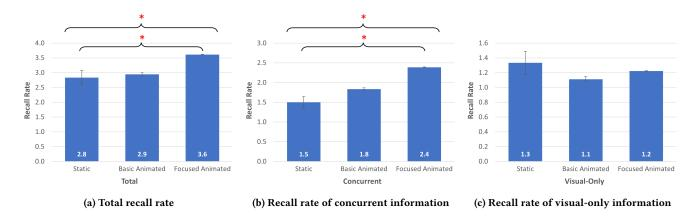


Figure 5: (a) Overall average recall rate, (b) recall rate for information presented in both text and illustrations (concurrent information), and (c) recall rate for information exclusive to illustrations (visual-only information) across different types of illustrated stories. Error bars represent ±1 standard error.

basic animations, while 22% enjoyed the stories with static illustrations. The remaining 11% of children were undecided on this matter. Fig. 6 shows the average child enjoyment percentage for stories by illustration type.

3.5.5 User Preference. When asked which type of illustration they would prefer most in e-storybooks and e-textbooks, the majority of children did not differentiate between basic and focused animated illustrations, instead referring to both types collectively as "animated". Therefore, for this analysis, we grouped both categories of animated illustrations together, comparing static illustrations directly with animated illustrations as a whole.

A Chi-Squared test revealed a significant impact of children's illustration preferences on their choice of eBook type, story or textbook ($\chi^2_{(2)} = 8.67, p < .05, \phi = 0.49$). The findings indicate that 72% of children favored animated illustrations in storybooks, while 28% expressed no preference. Conversely, in textbooks, preferences were evenly split: 33% preferred animated illustrations, 33% had no preference for illustrations, and another 33% were undecided.

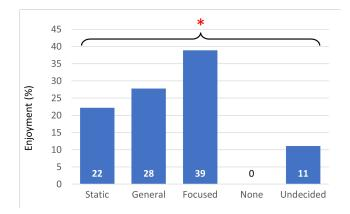


Figure 6: Average percentage of stories most enjoyed by children, categorized by illustration type.

Notably, static illustrations were not preferred by any participants in either category. Fig. 7 illustrates the average preference percentages for types of illustrations in stories and textbooks among children.

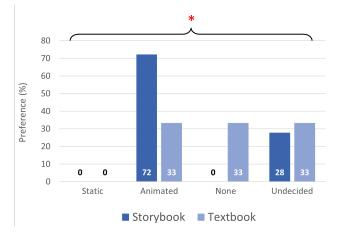


Figure 7: Average preference percentage for illustration types in stories and textbooks among children.

4 DISCUSSION

Results showed that children spent significantly more time with basic animated illustrations, 52% more, compared to static illustrations. While the average time spent with focused animated illustrations was also higher, 22% more than with static illustrations, this difference was not statistically significant. The increased time spent with animated illustrations suggests that children were more engaged with these illustrations and their respective stories. The fact that children spent less time with focused animated illustrations than with basic animated illustrations could be interpreted as the animated events helping them to grasp the changes and events more effectively than with basic animated illustrations [61, 62]. This assumption is supported by the lack of a significant effect of the story type on time spent (p = 0.55) and user comments. One child (11 years, female) noted that she was really engaged in the story as "the animated illustrations brought the story to life". Another child (11 years, female) mentioned that it was easier to extract the necessary details from the focused animations because she could "see what's happening in the story". Further, although we did not video record the sessions for a post-hoc analysis of the children's behaviors, we noted during the study that the children were actively comparing the animated illustrations while reading.

When comparing pages with and without illustrations, the results showed that children spent significantly more time on pages without illustrations compared to those with illustrations. This outcome is anticipated because the illustrated pages had less text, and the illustrations acted as aids for comprehension. Research with adults has demonstrated that scanning text is quicker and requires less cognitive effort than reading for comprehension [53, 66].

The revisit rate for stories with focused animated illustrations was 24% lower compared to static illustrations and 32% lower than those with basic animated illustrations, though these differences were not statistically significant. However, a post-hoc Fisher's LSD multiple-comparison test revealed a significant difference in revisit rates between static and focused animated illustrations. Children's feedback indicated that the focused animations enhanced their confidence, reducing the need to revisit previous pages.

Similarly, when comparing pages with and without illustrations, children revisited the illustrated pages significantly fewer times, 56% less often, than the unillustrated pages. This tendency could also be attributed to their increased confidence in the information conveyed by illustrations over text. Without illustrations, children often revisited pages to reexamine details and enhance their understanding, a common strategy employed by readers to improve comprehension [38, 91].

The type of illustration significantly affected recall rates. Children's recall rate with focused animated illustrations was 29% higher compared to static illustrations and 14% higher than with basic animated illustrations. This indicates that the greater confidence in focused animated illustrations was well-founded. Post-study, children's comments supported this observation. For example, one child (11 years old, female) noted she could more easily recall details from the focused animated illustrations because "it was easier to memorize more information". A deeper investigation indicated that the increased recall rate was primarily due to children's recall of concurrent information (details presented in both text and illustrations). Children were 60% more accurate in recalling this type of information with focused animated illustrations than with static illustrations (statistically significant) and 33% more accurate compared to basic animated illustrations (not statistically significant). There was no significant effect of illustration type on the recall of visual-only information. This underscores the importance of providing key details in both text and illustrations rather than solely in one or the other.

The type of illustration significantly influenced enjoyment, with the majority of children favoring stories featuring focused animated illustrations (39%) or basic animated illustrations (28%). This finding is noteworthy as children were not explicitly asked to rate the stories based on the illustrations, instead, were asked exclusively about the stories. User responses indicated that children perceived animated illustrations as enhancing the entertainment and fun aspects of the stories. For example, one (12 years, male) noted that "the animations brought joy to the story", while another (11 years, male) expressed a preference for animated illustrations because they were "really fun". However, a minority of children (22%) enjoyed static illustrations the most. The majority of children preferred having illustrations in storybooks, with approximately 72% believing that animated illustrations would enhance their reading experience. For instance, one child (11 years, female) stated, "I would prefer having animated illustrations in storybooks because I like to see what's happening in the story". However, children held mixed opinions about including illustrations in textbooks. About 33% of them wanted animated illustrations in textbooks, believing it would improve their understanding of the subject matter. One child (11 years, male) commented, "animated illustrations can teach me how to do the exercises in textbooks". Conversely, another 33% did not favor any illustrations in textbooks, as they perceived them as unhelpful for learning. The remaining 33% were undecided.

4.1 Design Recommendations

Based on the findings of this work, we recommend the following for children's eBooks:

- Incorporate meaningful animated illustrations in both storybooks and textbooks to enhance reader engagement, increase enjoyment, and improve information recall.
- (2) Provide key details in both text and illustrations rather than solely in one or the other.
- (3) Offer an option to disable autoplay in storybooks, allowing readers to view illustrations in a static manner, as not all children may prefer animated illustrations.
- (4) Provide the option to remove illustrations in textbooks, as some children may not find them beneficial for learning, although more research is needed in this regard.
- (5) If incorporating animated illustrations is not feasible, include meaningful static illustrations to serve as aids for comprehension.

5 CONCLUSION

In a mixed-method study involving 11-12-year-old children, we examined the impact of three illustration types in eBooks: static, basic animated, and focused animated. Our findings indicated that focused animated illustrations led to the highest levels of performance and preference among the participants. Children not only showed greater engagement with focused animations but also reported increased confidence when interacting with them, which correlated with a significantly higher recall rate. Subjective feedback revealed a strong preference for animated illustrations, with 72% of the children believing that these illustrations enhance the reading experience in storybooks. However, views on the use of illustrations in textbooks were more varied, suggesting differing perceptions based on the content type.

5.1 Future Work

In the future, we aim to explore the potential of animated illustrations in STEM (science, technology, engineering, and math) education. Further, we plan to investigate the impact of illustrations Impact of Static and Animated eBook Illustrations on Children's Engagement, Enjoyment, and Information Recall

combined with auditory and tactile feedback, as well as narration, on children's reading experiences and performance. We also intend to extend this work to adults to assess their engagement and the effects on their learning.

ACKNOWLEDGMENTS

We thank the teachers and students of Escola Secundária da Póvoa de Lanhoso, Póvoa de Lanhoso, Portugal, as well as the parents and guardians of the students for helping us with the user study.

REFERENCES

- [1] Deeksha Adiani, Daniel Lewis, Vanessa Serao, Kevin Barrett, Amelia Bennett, Derick Hambly, Martina Shenoda, Samuel West, Garrett Coulter, Sultan Shagal, Toheeb Biala, Medha Sarkar, Joshua Wade, and Nilanjan Sarkar. 2019. Design of a Novel Web Utility that Provides Multi-lingual Word Definitions for Child E-Book Applications. In *Learning and Collaboration Technologies. Ubiquitous and Virtual Environments for Learning and Collaboration*, Panayiotis Zaphiris and Andri Ioannou (Eds.). Vol. 11591. Springer International Publishing, Cham, 3–12. https://doi.org/10.1007/978-3-030-21817-1_1 Series Title: Lecture Notes in Computer Science.
- [2] Lavinia Aparaschivei. 2022. 12 Illustration Styles Every Illustrator Should Know. https://www.linearity.io/blog/illustration-styles/
- [3] Ahmed Sabbir Arif, Cristina Sylla, and Ali Mazalek. 2016. Learning New Words and Spelling with Autocorrections. In Proceedings of the 2016 ACM International Conference on Interactive Surfaces and Spaces (ISS '16). ACM, New York, NY, USA, 409–414. https://doi.org/10.1145/2992154.2996790 event-place: Niagara Falls, Ontario, Canada.
- [4] Ahmed Sabbir Arif, Cristina Sylla, and Ali Mazalek. 2017. Effects of Different Types of Correctness Feedback on Children's Performance with a Mobile Math App. In 2017 IEEE International Conference on Systems, Man, and Cybernetics (SMC). 2844–2849. https://doi.org/10.1109/SMC.2017.8123058
- [5] Florence Eilau Bamberger. 1922. The Effect of the Physical Make-up of a Book Upon Children's Selection. Johns Hopkins Press.
- [6] Sandra Berney and Mireille Bétrancourt. 2016. Does Animation Enhance Learning? A Meta-Analysis. Computers & Education 101 (Oct. 2016), 150–167. https://doi.org/10.1016/j.compedu.2016.06.005
- [7] Jamye Brookshire, Lauren F. V. Scharff, and Laurie E. Moses. 2002. The Influence of Illustrations on Children's Book Preferences and Comprehension. *Reading Psychology* 23, 4 (Oct. 2002), 323–339. https://doi.org/10.1080/713775287 Publisher: Routledge _eprint: https://doi.org/10.1080/713775287.
- [8] Yaohua Bu, Jia Jia, Xiang Li, and Xiaobo Lu. 2019. Emotional Design for Children's Electronic Picture Book. In *Human-Computer Interaction. Perspectives on Design*, Masaaki Kurosu (Ed.). Vol. 11566. Springer International Publishing, Cham, 392– 403. https://doi.org/10.1007/978-3-030-22646-6_28 Series Title: Lecture Notes in Computer Science.
- [9] Juan C. Castro-Alonso, Mona Wong, Olusola O. Adesope, Paul Ayres, and Fred Paas. 2019. Gender Imbalance in Instructional Dynamic Versus Static Visualizations: a Meta-analysis. *Educational Psychology Review* 31, 2 (June 2019), 361–387. https://doi.org/10.1007/s10648-019-09469-1
- [10] Luca Colombo and Monica Landoni. 2013. Low-Tech and High-Tech Prototyping for eBook Co-Design with Children. In Proceedings of the 12th International Conference on Interaction Design and Children. ACM, New York New York USA, 289–292. https://doi.org/10.1145/2485760.2485824
- [11] Luca Colombo and Monica Landoni. 2014. A Diary Study of Children's User Experience with EBooks Using Flow Theory as Framework. In Proceedings of the 2014 conference on Interaction design and children (IDC '14). Association for Computing Machinery, New York, NY, USA, 135–144. https://doi.org/10.1145/ 2593968.2593978
- [12] Luca Colombo, Monica Landoni, and Elisa Rubegni. 2012. Understanding Reading Experience to Inform the Design of eBooks for Children. In Proceedings of the 11th International Conference on Interaction Design and Children - IDC '12. ACM Press, Bremen, Germany, 272. https://doi.org/10.1145/2307096.2307143
- [13] Luca Colombo, Monica Landoni, and Elisa Rubegni. 2014. Design Guidelines for More Engaging Electronic Books: Insights from a Cooperative Inquiry Study. In Proceedings of the 2014 conference on Interaction design and children (IDC '14). Association for Computing Machinery, New York, NY, USA, 281–284. https: //doi.org/10.1145/2593968.2610472
- [14] Luca Colombo and Marcello Paolo Scipioni. 2014. Children Reading eBooks on Tablets: A Study of the Context of Use. In Proceedings of the 8th Nordic Conference on Human-Computer Interaction: Fun, Fast, Foundational. ACM, Helsinki Finland, 975–978. https://doi.org/10.1145/2639189.2670254
- [15] S. Josephina Concannon. 1975. Illustrations in Books for Children: Review of Research. The Reading Teacher 29, 3 (1975), 254–256. https://www.jstor.org/ stable/20193998 Publisher: [Wiley, International Reading Association].

- [16] Jack Conklin. 2005. Review of A Taxonomy for Learning, Teaching, and Assessing: A Revision of Bloom's Taxonomy of Educational Objectives Complete Edition. Educational Horizons 83, 3 (2005), 154–159. https://www.jstor.org/stable/42926529 Publisher: [Sage Publications, Ltd., Phi Delta Kappa International].
- [17] Fabio Crestani, Monica Landoni, and Massimo Melucci. 2006. Appearance and Functionality of Electronic Books. *International Journal on Digital Libraries* 6, 2 (April 2006), 192–209. https://doi.org/10.1007/s00799-004-0113-9
- [18] Alma Leora Culén and Andrea Gasparini. 2011. E-book Reader and the Necessity of Divergence from the Legacy of Paper Book. ACHI 2011 - 4th International Conference on Advances in Computer-Human Interactions (Jan. 2011).
- [19] Nicol Dalla Longa and Ornella Mich. 2013. Do Animations in Enhanced eBooks for Children Favour the Reading Comprehension Process? A Pilot Study. In Proceedings of the 12th International Conference on Interaction Design and Children (IDC '13). Association for Computing Machinery, New York, NY, USA, 621–624. https://doi.org/10.1145/2485760.2485885
- [20] Björn B. de Koning, Huib K. Tabbers, Remy M. J. P. Rikers, and Fred Paas. 2009. Towards a Framework for Attention Cueing in Instructional Animations: Guidelines for Research and Design. *Educational Psychology Review* 21, 2 (June 2009), 113–140. https://doi.org/10.1007/s10648-009-9098-7
- [21] A. Dillon. 2014. Designing Usable Electronic Text: Ergonomic Aspects Of Human Information Usage. CRC Press, London. https://doi.org/10.1201/9781482284492
- [22] Allison Druin, Benjamin B. Bederson, Juan Pablo Hourcade, Lisa Sherman, Glenda Revelle, Michele Platner, and Stacy Weng. 2001. Designing a Digital Library for Young Children. In Proceedings of the 1st ACM/IEEE-CS joint conference on Digital libraries (JCDL '01). Association for Computing Machinery, New York, NY, USA, 398–405. https://doi.org/10.1145/379437.379735
- [23] Utkarsh Dwivedi, Nitendra Rajput, Prasenjit Dey, and Blessin Varkey. 2017. VisualMath: An Automated Visualization System for Understanding Math Word-Problems. In Proceedings of the 22nd International Conference on Intelligent User Interfaces Companion (IUI '17 Companion). Association for Computing Machinery, New York, NY, USA, 105–108. https://doi.org/10.1145/3030024.3040989
- [24] Leslie Edmonds. 1986. The Treatment of Race in Picture Books for Young Children. Book Research Quarterly 2, 3 (Sept. 1986), 30–41. https://doi.org/10.1007/ BF02684576
- [25] Zhihui Fang. 1996. Illustrations, Text, and the Child Reader: What are Pictures in Children's Storybooks for? *Reading Horizons: A Journal of Literacy and Language Arts* 37, 2 (Dec. 1996). https://scholarworks.wmich.edu/reading_horizons/vol37/ iss2/3
- [26] G. L. Freeman and Ruth S. Freeman. 1933. Selecting Books for the Nursery Child. *Childhood Education* 10, 2 (Nov. 1933), 68–72. https://doi.org/10.1080/00094056. 1933.10723841
- [27] Lee Galda and Kathy G. Short. 1993. Children's Books: Visual Literacy: Exploring Art and Illustration in Children's Books. *The Reading Teacher* 46, 6 (1993), 506– 516. https://www.jstor.org/stable/20201117 Publisher: [Wiley, International Reading Association].
- [28] Kyle Good and Sara Sinek. 2013. New Study on Kids' Reading in the Digital Age: the Number of Kids Reading eBooks Has Nearly Doubled Since 2010. http://mediaroom.scholastic.com/press-release/new-study-kids-readingdigital-age-number-kids-reading-ebooks-has-nearly-doubled-2010
- [29] Angela M. Gooden and Mark A. Gooden. 2001. Gender Representation in Notable Children's Picture Books: 1995–1999. Sex Roles 45, 1 (July 2001), 89–101. https: //doi.org/10.1023/A:1013064418674
- [30] Gabriella M. Hancock, Tarah N. Schmidt-Daly, Joseph Fanfarelli, Jurate L. Wolfe, and James L. Szalma. 2016. Is E-Reader Technology Killing or Kindling the Reading Experience? *Ergonomics in Design* 24, 1 (Jan. 2016), 25–30. https: //doi.org/10.1177/1064804615611269 Publisher: SAGE Publications Inc.
- [31] Yon Ade Lose Hermanto. 2019. Visual Storytelling in Folklore Children Book Illustration. Asian Journal of Research in Education and Social Sciences 1, 1 (Oct. 2019), 62–70. https://myjms.mohe.gov.my/index.php/ajress/article/view/7107 Number: 1.
- [32] Hana Hladíková. 2014. Children's Book Illustrations: Visual Language of Picture Books. CRIS - Bulletin of the Centre for Research and Interdisciplinary Study 2014, 1 (Jan. 2014), 19–31. https://doi.org/10.2478/cris-2014-0002
- [33] Garry Hoban. 2008. Slowmation. http://www.slowmation.com/
- [34] Kuo-Lun Hsiao and Chia-Chen Chen. 2015. How Do We Inspire Children to Learn with e-Readers? *Library Hi Tech* 33, 4 (Jan. 2015), 584–596. https://doi. org/10.1108/LHT-04-2015-0038 Publisher: Emerald Group Publishing Limited.
- [35] Frances Joseph. 1969. Criteria for Judging a Picture Book. Catholic School Journal 69, 2 (1969), 32.
- [36] Rajendra Kumbhar. 2012. E-Books: Review of Research and Writing During 2010. The Electronic Library 30, 6 (Jan. 2012), 777–795. https://doi.org/10.1108/ 02640471211282109 Publisher: Emerald Group Publishing Limited.
- [37] Tim Kühl, Ferdinand Stebner, Sabrina C. Navratil, Benedict C. O. F. Fehringer, and Stefan Münzer. 2018. Text Information and Spatial Abilities in Learning with Different Visualizations Formats. *Journal of Educational Psychology* 110, 4 (2018), 561–577. https://doi.org/10.1037/edu0000226 Place: US Publisher: American Psychological Association.

CHI EA '24, May 11-16, 2024, Honolulu, HI, USA

Veena Sumedh, Peter Ly, Yuan Ren, Cristina Sylla, Abigail Plata, and Ahmed Sabbir Arif

- [38] Meredith Labadie. 2017. Re-reading, Re-writing, and Re-imagining Texts: Critical Literacy in a Kindergarten Classroom. *Dissertations* (Nov. 2017). https://irl.umsl. edu/dissertation/712
- [39] Monica Landoni. 2010. Ebooks Children Would Want to Read and Engage With. In Proceedings of the third workshop on Research advances in large digital book repositories and complementary media - BooksOnline '10. ACM Press, Toronto, ON, Canada, 25. https://doi.org/10.1145/1871854.1871862
- [40] Monica Landoni. 2010. Evaluating E-Books. In Proceedings of the third workshop on Research advances in large digital book repositories and complementary media (BooksOnline '10). Association for Computing Machinery, New York, NY, USA, 43–46. https://doi.org/10.1145/1871854.1871869
- [41] Richard Lowe and Jean-Michel Boucheix. 2008. Learning from Animated Diagrams: How Are Mental Models Built?. In *Diagrammatic Representation and Inference*, Gem Stapleton, John Howse, and John Lee (Eds.). Springer, Berlin, Heidelberg, 266–281. https://doi.org/10.1007/978-3-540-87730-1_25
- [42] Richard Lowe and Jean-Michel Boucheix. 2011. Cueing Complex Animations: Does Direction of Attention Foster Learning Processes? *Learning and Instruction* 21, 5 (Oct. 2011), 650–663. https://doi.org/10.1016/j.learninstruc.2011.02.002
- [43] Carol Lynch-Brown and Carl M. Tomlinson. 2008. Essentials of Children's Literature (6th ed.). Pearson/Allyn and Bacon.
- [44] Yue Ma, Pianran Wang, and Jinyi Lu. 2020. An Exploratory Study on Young Children's Picture Book Information Representation: From the Perspective of Information Searching. In Proceedings of the 2020 Conference on Human Information Interaction and Retrieval (CHIIR '20). Association for Computing Machinery, New York, NY, USA, 368–372. https://doi.org/10.1145/3343413.3377999
- [45] Chrysanthi Malama, Monica Landoni, and Ruth Wilson. 2004. Fiction Electronic Books: A Usability Study. In Research and Advanced Technology for Digital Libraries (Lecture Notes in Computer Science), Rachel Heery and Liz Lyon (Eds.). Springer, Berlin, Heidelberg, 69–79. https://doi.org/10.1007/978-3-540-30230-8_7
- [46] Richard E. Mayer. 2002. Multimedia Learning. In Psychology of Learning and Motivation. Vol. 41. Academic Press, 85–139. https://doi.org/10.1016/S0079-7421(02)80005-6
- [47] Bonnie E. Mellinger. 1932. Children's Interest in Pictures. Teachers College Contribution to Educa tion 516 (1932). Publisher: Teachers College Press, New York.
- [48] Isabella Meyer. 2022. Types of Illustration Functions and Styles of Visual Depiction. https://artincontext.org/types-of-illustration/
- [49] William A. Miller. 1936. The Picture Choices of Primary-Grade Children. The Elementary School Journal 37, 4 (Dec. 1936), 273–282. https://doi.org/10.1086/ 457462 Publisher: The University of Chicago Press.
- [50] Gleice Carvalho de Lima Moreno, Marco P. M. de Souza, Nelson Hein, and Adriana Kroenke Hein. 2022. ALT: A Software for Readability Analysis of Portuguese-Language Texts. https://doi.org/10.48550/arXiv.2210.00553 arXiv:2210.00553 [cs].
- [51] Jeanette Gertrude Morrison. 1933. Children's Preferences for Pictures Commonly Used in Art Appreciation Courses. PhD Thesis. University of Chicago, Department of Education.
- [52] Tiffany G. Munzer, Alison L. Miller, Heidi M. Weeks, Niko Kaciroti, and Jenny Radesky. 2019. Differences in Parent-Toddler Interactions With Electronic Versus Print Books. *Pediatrics* 143, 4 (April 2019). https://doi.org/10.1542/peds.2018-2012 Publisher: American Academy of Pediatrics Section: Article.
- [53] Ulric Neisser. 1963. Decision-Time without Reaction-Time: Experiments in Visual Scanning. *The American Journal of Psychology* 76, 3 (1963), 376–385. https://doi.org/10.2307/1419778 Publisher: University of Illinois Press.
- [54] News18. 2022. 69% Children Prefer Reading Physical Books Over e-Books, Illustrations: Survey. https://www.news18.com/news/education-career/69-childrenprefer-reading-physical-books-over-e-books-illustrates-survey-6383383.html
- [55] Judy Nicholas. 2007. An Exploration of the Impact of Picture Book Illustrations on the Comprehension Skills and Vocabulary Development of Emergent Readers. *LSU Doctoral Dissertations* (Jan. 2007). https://doi.org/10.31390/gradschool_ dissertations.801
- [56] Bilyana Nikolaeva. 2017. Types of Illustration Styles and Techniques. https: //graphicmama.com/blog/types-of-illustration/
- [57] Mariya Nikolayev, Stephanie M. Reich, Tallin Muskat, Nazanin Tadjbakhsh, and Melissa N. Callaghan. 2021. Review of Feedback in Edutainment Games for Preschoolers in the USA. *Journal of Children and Media* 15, 3 (July 2021), 358– 375. https://doi.org/10.1080/17482798.2020.1815227 Publisher: Routledge _eprint: https://doi.org/10.1080/17482798.2020.1815227.
- [58] Uwe Oestermeier and Friedrich W Hesse. 2000. Verbal and Visual Causal Arguments. Cognition 75, 1 (April 2000), 65–104. https://doi.org/10.1016/S0010-0277(00)00060-3
- [59] Jennifer Pearson, George Buchanan, and Harold Thimbleby. 2010. HCI Design Principles for eReaders. In Proceedings of the third workshop on Research advances in large digital book repositories and complementary media (BooksOnline '10). Association for Computing Machinery, New York, NY, USA, 15–24. https://doi. org/10.1145/1871854.1871860
- [60] Irene Picton. 2014. The Impact of eBooks on the Reading Motivation and Reading Skills of Children and Young People: A Rapid Literature Review. Technical Report.

National Literacy Trust. https://eric.ed.gov/?id=ED560635 Publication Title: National Literacy Trust ERIC Number: ED560635.

- [61] Rolf Ploetzner, Sandra Berney, and Mireille Bétrancourt. 2020. A Review of Learning Demands in Instructional Animations: The Educational Effectiveness of Animations Unfolds If the Features of Change Need to Be Learned. *Journal of Computer Assisted Learning* 36, 6 (2020), 838–860. https://doi.org/10.1111/jcal. 12476 _eprint: https://onlinelibrary.wiley.com/doi/pdf/10.1111/jcal.12476.
- [62] Rolf Ploetzner and Richard Lowe. 2012. A Systematic Characterisation of Expository Animations. *Computers in Human Behavior* 28, 3 (May 2012), 781–794. https://doi.org/10.1016/j.chb.2011.12.001
- [63] Rolf Ploetzner and Richard Lowe. 2014. Simultaneously Presented Animations Facilitate the Learning of Higher-Order Relationships. Computers in Human Behavior 34 (May 2014), 12–22. https://doi.org/10.1016/j.chb.2014.01.039
- [64] Gatekeeper Press. 2021. Book Illustration Styles and Techniques. https://www. ingramspark.com/blog/book-illustration-styles
- [65] Lee Rainie and Maeve Duggan. 2012. E-book Reading Jumps; Print Book Reading Declines. Technical Report. Pew Research Center, Washington, D.C. https://www.pewresearch.org/internet/2012/12/27/e-book-reading-jumpsprint-book-reading-declines-2
- [66] Keith Rayner, Caren M. Rotello, Andrew J. Stewart, Jessica Keir, and Susan A. Duffy. 2001. Integrating Text and Pictorial Information: Eye Movements When Looking at Print Advertisements. *Journal of Experimental Psychology: Applied* 7, 3 (2001), 219–226. https://doi.org/10.1037/1076-898X.7.3.219 Place: US Publisher: American Psychological Association.
- [67] Stephanie M. Reich, Joanna C. Yau, and Mark Warschauer. 2016. Tablet-Based eBooks for Young Children: What Does the Research Say? *Journal of Developmental & Behavioral Pediatrics* 37, 7 (Sept. 2016), 585–591. https://doi.org/10. 1097/DBP.000000000000335
- [68] Markus Reily. 2020. Ebooks and Audiobooks Usage In Schools Exploded in 2020. https://goodereader.com/blog/technology/ebooks-and-audiobooks-usagein-schools-exploded-in-2020
- [69] Jacque Roethler. 1998. Reading in Color: Children's Book Illustrations and Identity Formation for Black Children in the United States. *African American Review* 32, 1 (1998), 95–105. https://doi.org/10.2307/3042272 Publisher: [Indiana State University, Saint Louis University, African American Review, African American Review (St. Louis University)].
- [70] Kathleen Roskos, Karen Burstein, and Byeong-Keun You. 2012. A Typology for Observing Children's Engagement with eBooks at Preschool. *Journal of Interactive Online Learning* 11, 2 (2012).
- [71] Kirsty M. Ross, Rachel E. Pye, and Jordan Randell. 2016. Reading Touch Screen Storybooks with Mothers Negatively Affects 7-Year-Old Readers' Comprehension but Enriches Emotional Engagement. *Frontiers in Psychology* 7 (2016). https: //www.frontiersin.org/articles/10.3389/fpsyg.2016.01728
- [72] Kimiko Ryokai, Hayes Raffle, and Robert Kowalski. 2012. StoryFaces: Pretend-Play with eBooks to Support Social-Emotional Storytelling. In Proceedings of the 11th International Conference on Interaction Design and Children (IDC '12). Association for Computing Machinery, New York, NY, USA, 125–133. https: //doi.org/10.1145/2307096.2307111
- [73] Wolfgang Schnotz. 2002. Commentary: Towards an Integrated View of Learning from Text and Visual Displays. *Educational Psychology Review* 14, 1 (March 2002), 101–120. https://doi.org/10.1023/A:1013136727916
- [74] Joseph H. Schwarcz. 1982. Ways of the illustrator : visual communication in children's literature. American Library Association. https://cir.nii.ac.jp/crid/ 1130000797505717376
- [75] Joseph H. Schwarcz. 1991. The Picture Book Comes of Age: Looking at Childhood Through the Art of Illustration. American Library Association. https://cir.nii.ac. jp/crid/1130282269010950656
- [76] Farideh Shafaati. 2023. Adoption of E-Book Among School Students. https: //doi.org/10.2139/ssrn.4511190
- [77] Keith Stenning and Jon Oberlander. 1995. A Cognitive Theory of Graphical and Linguistic Reasoning: Logic and Implementation. *Cognitive Science* 19, 1 (1995), 97–140. https://doi.org/10.1207/s15516709cog1901_3 _eprint: https://onlinelibrary.wiley.com/doi/pdf/10.1207/s15516709cog1901_3.
- [78] John Warren Stewig. 1972. Children's Preference in Picture Book Illustration. Educational Leadership (1972). ERIC Number: EJ065877.
- [79] Di "Chelsea" Sun, Vaishnavi Melkote, and Ahmed Sabbir Arif. 2020. Exploratory Study of Young Children's Social Media Needs and Requirements. In Proceedings of the 2020 ACM Interaction Design and Children Conference: Extended Abstracts (IDC '20). Association for Computing Machinery, New York, NY, USA, 332–337. https://doi.org/10.1145/3397617.3397836
- [80] Sunarti, Ummi Khaerati Syam, and Ardiana. 2021. An Analysis of Students Perception on the Use of E-Reader Application in Learning Reading: A Descriptive Qualitative Study at Sman 16 Gowa. *Journal of Computer Interaction in Education* 4, 2 (Dec. 2021), 57–66. https://jurnal.fkip.unismuh.ac.id/index.php/jcie/article/ view/965 Number: 2.
- [81] John Sweller. 1988. Cognitive Load During Problem Solving: Effects on Learning. Cognitive Science 12, 2 (April 1988), 257–285. https://doi.org/10.1016/0364-0213(88)90023-7

Impact of Static and Animated eBook Illustrations on Children's Engagement, Enjoyment, and Information Recall

- [82] Tiffany Tseng, Ruijia Cheng, and Jeffrey Nichols. 2024. Keyframer: Empowering Animation Design using Large Language Models. https://doi.org/10.48550/arXiv. 2402.06071 arXiv:2402.06071 [cs].
- [83] Sobirov Sarvar Tursunmurotovich. 2020. Importance of Illustrations for Perception of Content of the Book. 8, 4 (2020).
- [84] Sobirov Sarvar Tursunmurotovich, Sultanov Xayitboy Eraliyevich, and Ismatov Ulfat Shuhratovich. 2020. Illustration and the Influence of Illustrator on Children's Understanding of Fairy Tales and Works of Art in Books. *International Journal of Psychosocial Rehabilitation* 24, 05 (2020), 3526–3533.
- [85] Barbara Tversky, Julie Bauer Morrison, and Mireille Betrancourt. 2002. Animation: Can It Facilitate? International Journal of Human-Computer Studies 57, 4 (Oct. 2002), 247–262. https://doi.org/10.1006/ijhc.2002.1017
- [86] Eunice Hammer Waymack and Gordon Hendrickson. 1932. Children's Reactions as a Basis for Teaching Picture Appreciation. *The Elementary School Journal* 33, 4 (Dec. 1932), 268–276. https://doi.org/10.1086/456869 Publisher: The University of Chicago Press.
- [87] Gertrude Whipple. 1953. Appraisal of the Interest Appeal of Illustrations. The Elementary School Journal 53, 5 (Jan. 1953), 262–269. https://doi.org/10.1086/ 458486 Publisher: The University of Chicago Press.
- [88] Christopher C. Y. Yang and Hiroaki Ogata. 2023. Personalized Review Learning Approach for Improving Behavioral Engagement and Academic Achievement in Language Learning Through E-Books. *Education and Information Technologies* 28, 2 (Feb. 2023), 1491–1508. https://doi.org/10.1007/s10639-022-11245-8
- [89] Xinyu Yu. 2009. Levels of Meaning and Children: An Exploratory Study of Picture Books' Illustrations. Library & Information Science Research 31, 4 (Dec. 2009), 240–246. https://doi.org/10.1016/j.lisr.2009.07.003
- [90] Nicola Yuill and Alex F. Martin. 2016. Curling Up With a Good E-Book: Mother-Child Shared Story Reading on Screen or Paper Affects Embodied Interaction and Warmth. Frontiers in Psychology 7 (2016). https://doi.org/10.3389/fpsyg.2016. 01951 Publisher: Frontiers.
- [91] Karen Zabrucky and Nannette Evans Commander. 1993. Rereading to Understand: The Role of Text Coherence and Reader Proficiency. *Contemporary Educational Psychology* 18, 4 (Oct. 1993), 442–454. https://doi.org/10.1006/ceps.1993.1033